

RXQ7SMD-868-ORPSub 1 GHz 20dBm Radio Transceiver

Features

Max output power +20dBm

Multiple type of signal modulation
(OOK/FSK/GFSK)

Selectable RF channels

Data Rates up to 256 kbps (FSK) and
40 kbps (OOK).

Supply Voltage: 1.8V to 3.6V
Very Stable Operating Frequency
30 pin SMD Package
Operates from –20 to +55°C
Ultra low power
High Speed 8051 µC CORE
Up to 21 digital IO
Up to 19 analog input

Applications

AMR – Automatic Meter Reading
Wireless Alarm & Security Systems
Home & Building Automation
Wireless Sensor Networking
Industrial Monitoring & Controls
Multi channel bidirectional radio control
Multi channel radio modem
Multi channel radio transmitter
Multi channel radio receiver

Module versions

RXQ7-434-ORP, RXQ7SMD-434-ORP RXQ7-868-ORP, RXQ7SMD-868-ORP RXQ7-915-ORP, RXQ7SMD-915ORP



General Description

The RXQ7SMD-868 ORP (Open Radio Platform) is a radio module that allows the user an easy development and loading of his own application, thanks to the software/firmware platform inside the product.

The hardware module is based on Silicon Labs Si1001 wireless MCU. Main characteristics of the transceiver are: frequency working range 240-960 MHz, power output up to +20 dBm, integrated High Speed 8051 µC CORE. It provides an on-chip debug circuitry for in-system debug (no emulator required) and 32 Kbytes ISP FLASH. Further dedicated 512 bytes of "scratchpad" memory can be used to store non-volatile data.

This module provides reliable wireless communications for data transfer rate up to 256 kbps. Its unique features of narrow band operation and user channel selection combined with excellent interference rejection make it an ideal choice for next generation applications.

The module uses a crystal controlled design that provides narrow band performance far better than other wideband 'SAW' based designs.

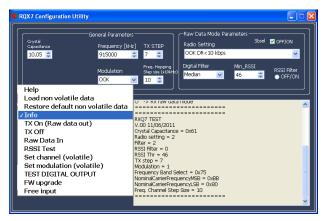
The circuit is mainly intended for the ISM (Industrial, Scientific and Medical), more precisely SRD (Short Range Device) applications; these modules allow simple connection, thanks to the UART interface. Possible applications include mono or bidirectional one-to-one and multi-node wireless links in

sectors like automatic metering reading, car and building security, inventory tracking, remote industrial process monitoring and computer networking.

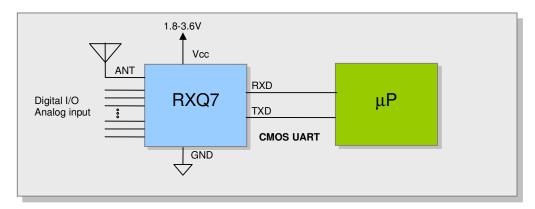
Due to their small size and low power requirements, these modules are ideal choice for use in portable, battery-powered applications such as hand-held terminals.

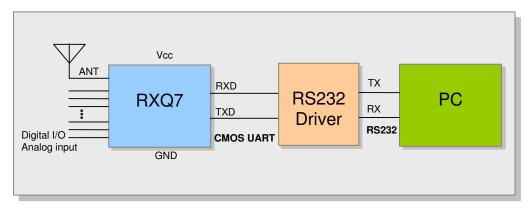
The software platform provides an embedded bootloader that allow to load applications without hardware programmer. A test firmware (on board) give the possibility to check the basic module functionalities. More applications will be available (soon on our web site) to evaluate it or to develop custom applications.

We released a program named "RXQ7 Configuration utility" (see 'User guide to RXQ7 firmware test') to manage the bootloader and the test firmware.



Typical application circuit





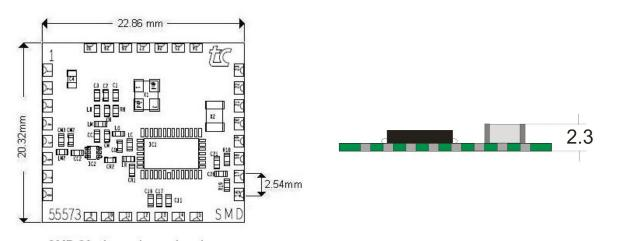
Part number, description and package

Part Number	Description	Package		
RXQ7SMD-868-ORP	Multichannel Transceiver Module	30 pin SMD		

Pin description

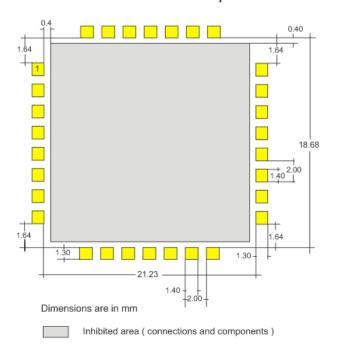
RXQ7SMD Pin	Name	Si100x Pin	Туре
1	Vcc	16	Power RF
2	NC	-	-
3	SDN	15	D IN
4	GND	23, 37	Ground
5	ANT	-	Antenna
6	GND	23, 37	Ground
7	ANT_A	21	D OUT
8	GPIO_0	24	D I/O or A In
9	P0.7	29	D I/O or A In
10	P0.6	30	D I/O or A In
11	P0.5	31	UART RX D I/O or A In
12	P0.4	32	UART TX D I/O or A In
13	P0.3	33	D I/O or A In
14	P0.2	34	D I/O or A In
15	P0.1	35	D I/O or A In
16	P0.0	36	D I/O or A In
17	VDIG	38	Digital Power
18	-RST	39	Reset (internal pullup)
19	P2.7	40	D I/O
20	P2.6	41	D I/O or A In
21	P2.5	2	D I/O or A In
22	P2.4	3	D I/O or A In
23	P2.3	4	D I/O or A In
24	P2.2	5	D I/O or A In
25	P2.1	6	D I/O or A In
26	P2.0	7	D I/O or A In
27	P1.7	8	D I/O or A In
28	P1.6	9	D I/O or A In
29	P1.5	10	D I/O or A In
30	nIRQ	11	D OUT

Mechanical Details



SMD 30 pin package drawing

Recommended footprint



Electrical Characteristics

Parameter	MIN	TYP	MAX	UNIT	Notes
Vcc Supply Voltage	1.8	3.0	3.6	V	
I _{cc} MCU active Supply current	-	4.0		mA	Vcc 1.8-3.6V, F=24.5Mhz
					Radio in shutdown mode
Icc MCU Supply current idle	-	2.1	3.0	mA	Vcc 1.8-3.6V, F=24.5Mhz
mode					Radio in shutdown mode
Icc MCU Supply current sleep	-	2	-	μΑ	Vcc 1.8-3.6V, F=24.5Mhz
mode				·	Radio in shutdown mode
I _{dd} Radio Supply current	-	15	50	nA	Vdd 1.8-3.6V
shutdown					
I _{dd} Radio Supply current standby		450	800	nA	Vdd 1.8-3.6V
Idd Radio Supply current sleep		1		μΑ	Vdd 1.8-3.6V
I _{dd} Radio Supply current RX	-	18.5	ı	mΑ	
I _{dd} Radio Supply current TX	-	85	-	mΑ	Max output power. See figure 1
I _{dd} Radio Supply current TX	-	17	-	mΑ	Min output power. See figure 1
Synthesizer Freq. Resolution		312.5		Hz	
Initial frequency accuracy		+/-15		ppm	25 ℃
RX Frequency Range	868.0	-	870.0	MHz	
CEPT/ERC/REC 70-03					
Receiver sensitivity		-108		dBm	(BER $< 0.1\%$) (40 kbps, GFSK, BT = 0.5,
					$\Delta f = +/-20 \text{ kHz})$
RX Channel Bandwidth	2.6		620	kHz	
Harmonics			-30	dBm	
Output Power Range (50 Ω)	-3	-	+20	dBm	8 steps controlled by txpow[2:0].
					See figure 2.
TX data rate FSK	0.123	-	256	kbps	
Operating Temperature Range	-20		55	Ŝ	
TX data rate OOK	0.123	-	40	kbps	
Flash Size		32768		bytes	512 bytes at addresses 0x7800 to
					0x7BFE are used for bootloader.
Working temperature	-20		55	℃	

See Silicon Lab's Si100x datasheet for more details.

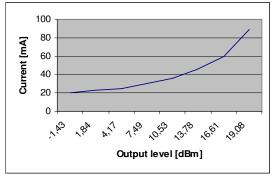


Figure 1: Typical module supply current in TX mode (with firmware test)

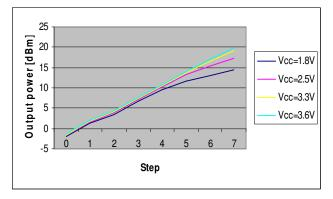


Figure 2: Typical Transmitter RF power out

MCU State	Radio state	lcc	Unit	Note
Sleep	Stand-by	1,2	μΑ	
Normal	TX	89,16	mA	Max output level
Idle	Stand-By	4,04	mA	
Sleep	Sleep	13,2	μΑ	P0.3 digital in to GND
Normal	RX	23,5	mA	

Table 1: Typical module supply current with firmware TX_LP.HEX and RX_LP.HEX)

(Application note 'Packet transmission and receiving in power saving mode')

Related documents:

- 'User guide to RXQ7 firmware test'
- 'Packet transmission and receiving in power saving mode'

Telecontrolli Srl has an on going policy to improve the performance and reliability of their products; we therefore reserve the right to make changes without notice. The information contained in our data sheets is believed to be accurate, however we do not assume any liability arising from the application or use of any product or circuit.

lig

Web Site: www.telecontrolli.com

HEAD OFFICE & PLANT

Via Nazionale delle Puglie, 177 80026 CASORIA (NA), Italy Tel: +39 081 7599033 Fax: +39 081 7596494 SALES OFFICE

sales @ telecontrolli.com